

What's in the box?





Sensor Magnetic Charge Cable and Cable Clip



Medium Boot (Size 4 Strap Pre-Attached)



2 X 5W Charge Adapters

Size 1 and

Size 2 Straps



Small Boot (Size 3 Strap Pre-Attached)





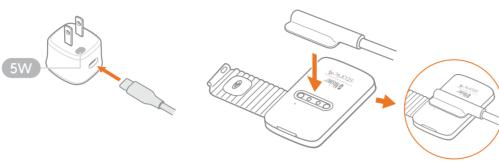



Hub Power Cable

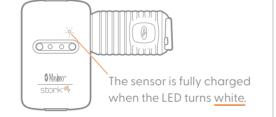
Not intended for use as a medical device or to replace a medical device. Do not use it to diagnose, cure, treat, alleviate, or prevent any disease or health condition.

Charge the sensor

Plug the Sensor Magnetic Charge Cable into the 5W power adapter. Connect the magnetic end of the cable to the sensor. Fully charge the sensor before use.







Pair the sensor to the app

Download the Stork app and follow instructions.

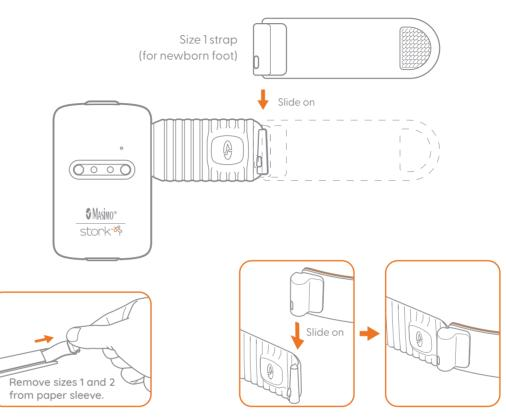


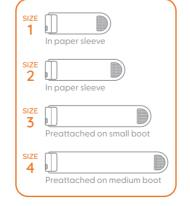




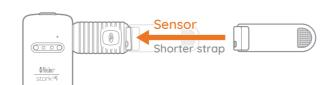
The app screens shown in this document might differ from the actual ones displayed in the app.

Add straps to sensor and boot

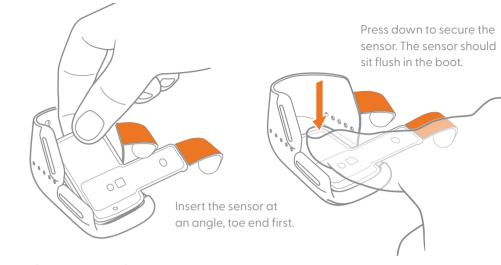




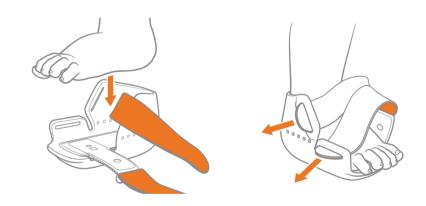




Insert Sensor Into Boot



Apply Boot to Either Foot

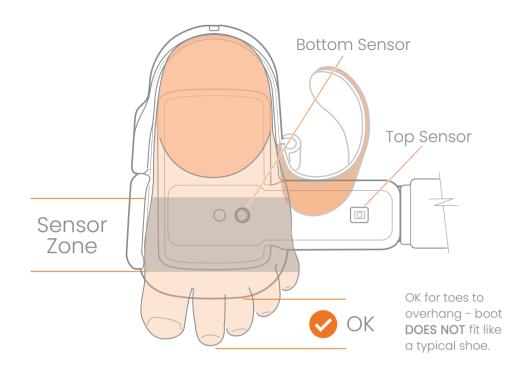


Check the Strap Length



© 2023 Masimo. All rights reserved. 304488/11992A-0523

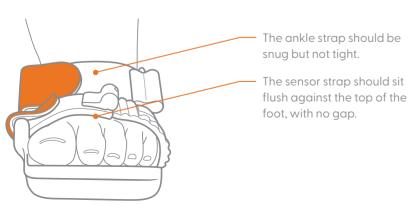
Boot Sizing (Using Small Boot As Example)



IMPORTANT NOTE

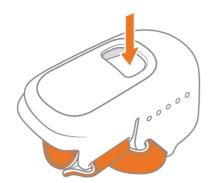
Make sure all sensors are making good contact with the baby's skin to ensure correct measurement.

Strap Tightness



Boot and sensor maintenance

Remove Sensor



To remove the sensor, push it from the opening at the bottom of the boot.

Cleaning Sensor and Boot

Remove the sensor and place just the boot (and the straps if desired) in the washing machine.



Do not put the sensor in the washing machine

Dampen a cloth with water to wipe the components of the Stork System (sensor is shown in the example). Bleach wipes or 70% isopropyl alcohol can also be used. Do not use household cleaning agents.

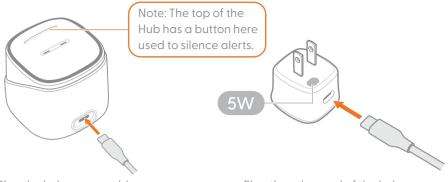


Set up the hub

Place the hub on top of a nightstand, side table or a cabinet in the same room as the baby's crib to ensure a strong connection.



Attach USB Cable to Hub



Plug the hub power cable into the back of the hub.





Plug the hub into a wall socket.

Pair the hub to the app

Use the same app you downloaded for pairing the sensor.



masimostork.com/vitals-user-manual